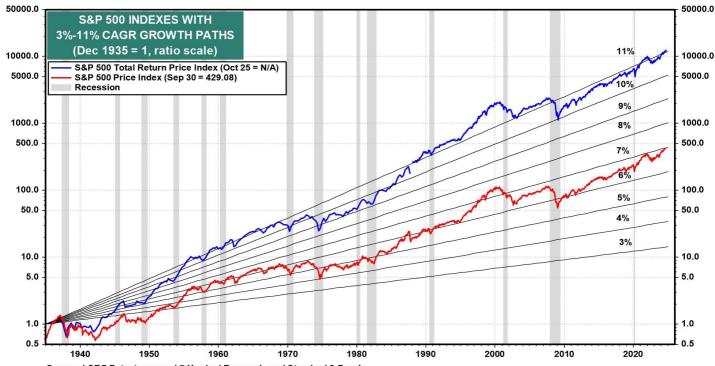


# **Chart Collection for Morning Briefing**

October 28, 2024

Figure 1



Source: LSEG Datastream and @ Yardeni Research, and Standard & Poor's.

\* Dividends reinvested quarterly until January 4, 1988, then daily.

Figure 2

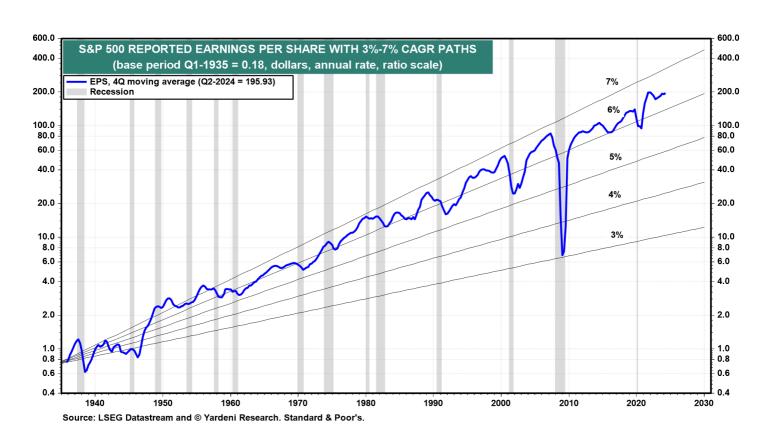
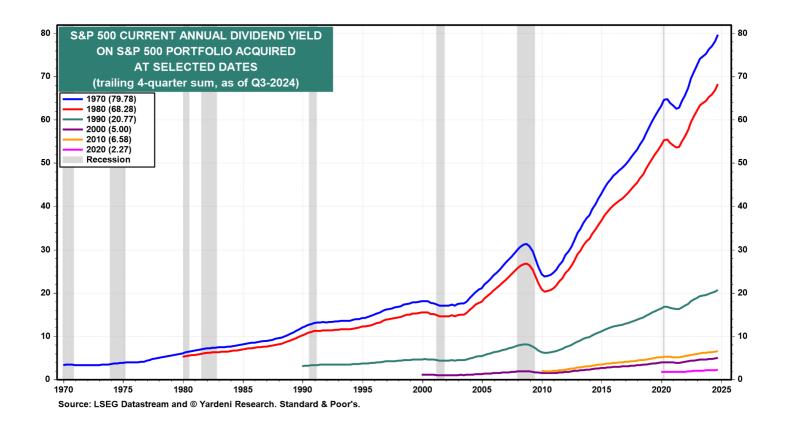
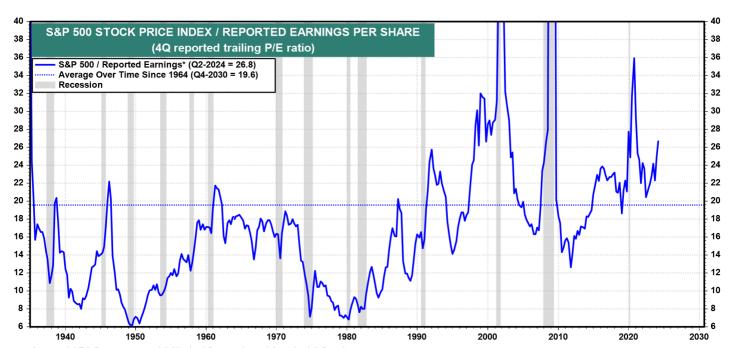


Figure 3



## Figure 4



Source: LSEG Datastream and @ Yardeni Research, and Standard & Poor's.

<sup>\* 4</sup>Q reported trailing earnings.

## Figure 5



Source: LSEG Datastream and @ Yardeni Research. Standard & Poor's and I/B/E/S.

## Figure 6



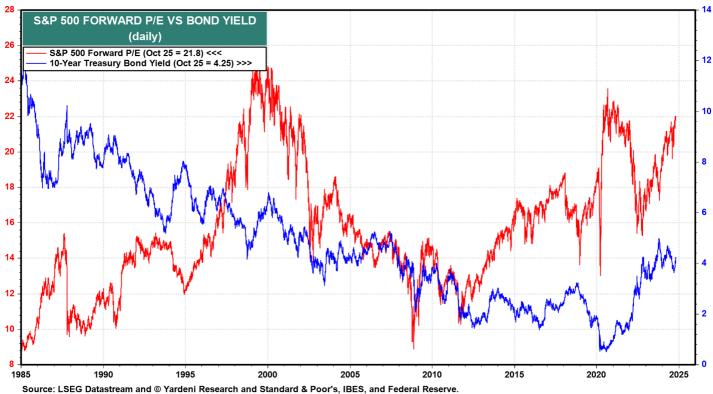
Source: LSEG Datastream and @ Yardeni Research and Standard & Poor's.

<sup>\*</sup> Using quarterly average of daily data for S&P 500 price index, and 4-quarter trailing operating earnings (I/B/E/S data).

<sup>\*\*</sup> S&P 500 stock price index divided by S&P 500 12-month forward analysts' consensus expected operating earnings per share.

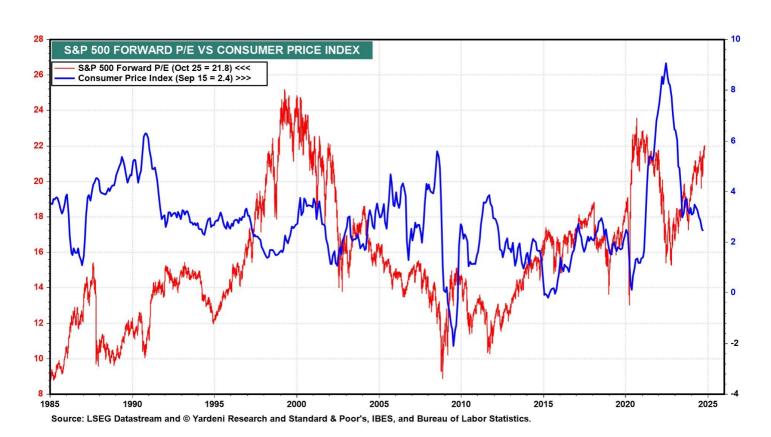
<sup>\*</sup> Price divided by 52-week forward consensus expected operating earnings per share.

Figure 7

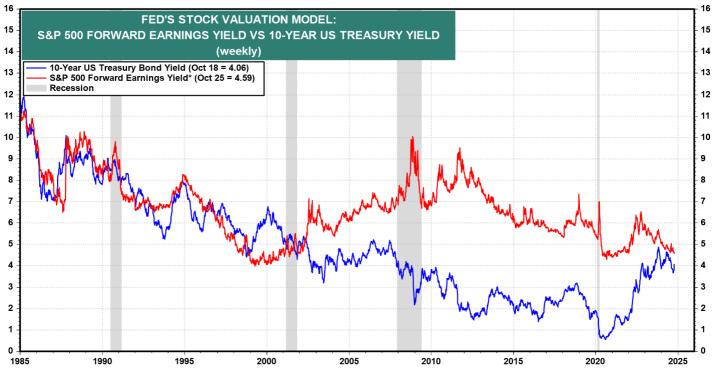


Source. LSEG Datasticalli aliu & raidelli Research aliu Stalidaru & Pool S, 1625, aliu Pederal Reserve

# Figure 8



## Figure 9



Source: LSEG Datastream and @ Yardeni Research. Standard & Poor's, I/B/E/S, and Federal Reserve.

### Figure 10

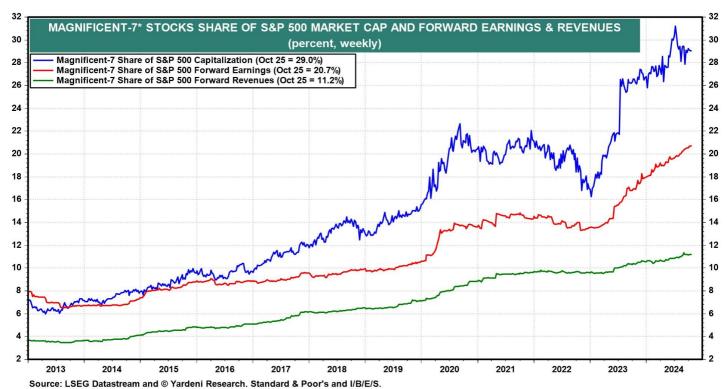


Source: LSEG Datastream and @ Yardeni Research. Standard & Poor's, I/B/E/S, and Bureau of Labor Statistics.

<sup>\*</sup> Year-ahead forward consensus expected earnings divided by S&P 500 stock price index.

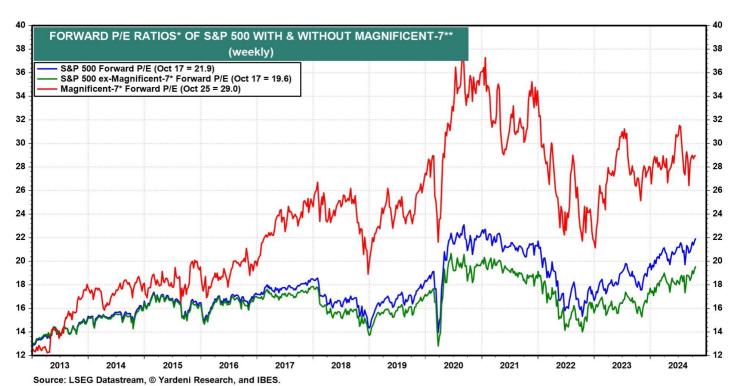
<sup>\*</sup> Yearly percent change.

Figure 11



\* Magnificent-7 stocks include Alphabet (Google), Amazon, Apple, Meta (Facebook), Microsoft, NVIDIA, and Tesla. Both classes of Alphabet are included.

Figure 12



\* Price divided by consensus forward earnings forecast

<sup>\*\*</sup> Magnificent-7 stocks include Alphabet (Google), Amazon, Apple, Meta (Facebook), Microsoft, NVIDIA, and Tesla. Both classes of Alphabet are included.

Figure 13

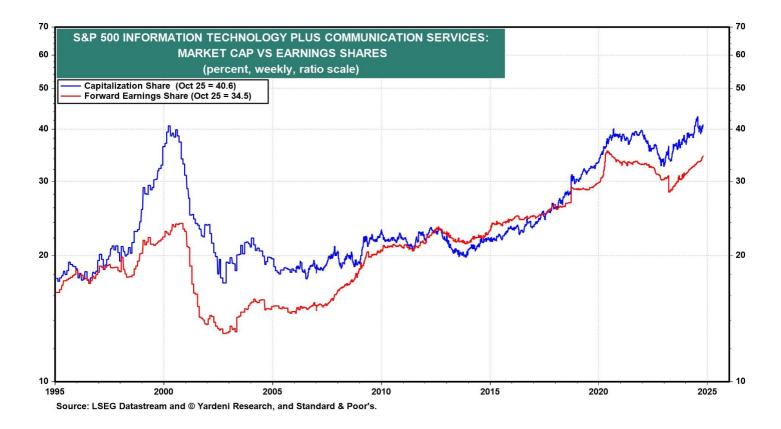


Figure 14

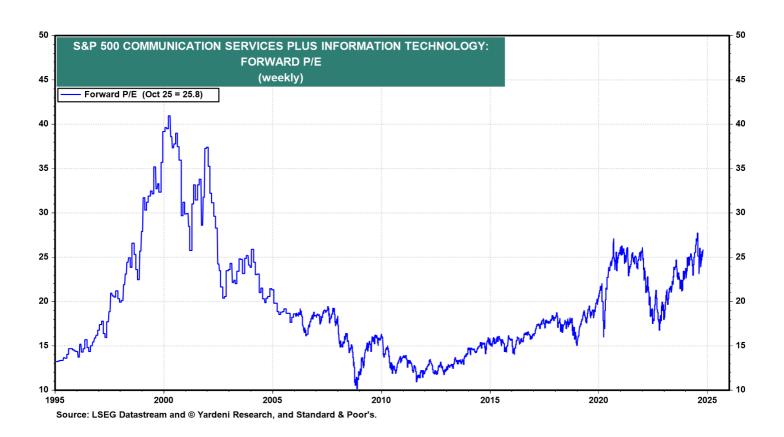


Figure 15



Source: LSEG Datastream and @ Yardeni Research. Standard & Poor's and I/B/E/S.

Figure 16

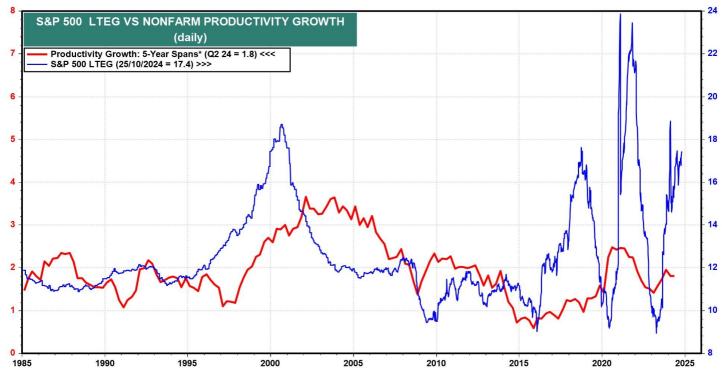


Source: LSEG Datastream and @ Yardeni Research. Standard & Poor's and IBES.

<sup>\* 4</sup>Q reported trailing earnings.

<sup>\*</sup> LTEG is five-year ahead consensus expected long-term earnings growth.

Figure 17



Source: LSEG Datastream and @ Yardeni Research. Standard & Poor's, IBES, and Bureau of Labor Statistics.

<sup>\* 20-</sup>quarter percent change, annual rate.

Copyright (c) Yardeni Research, Inc. 2024. All rights reserved. The information contained herein has been obtained from sources believed to be reliable, but is not necessarily complete and its accuracy cannot be guaranteed. No representation or warranty, express or implied, is made as to the fairness, accuracy, completeness, or correctness of the information and opinions contained herein. The views and the other information provided are subject to change without notice. All reports and podcasts posted on <a href="https://www.yardeni.com">www.yardeni.com</a>, blog.yardeni.com, and YRI's Apps are issued without regard to the specific investment objectives, financial situation, or particular needs of any specific recipient and are not to be construed as a solicitation or an offer to buy or sell any securities or related financial instruments. Past performance is not necessarily a guide to future results. Company fundamentals and earnings may be mentioned occasionally, but should not be construed as a recommendation to buy, sell, or hold the company's stock. Predictions, forecasts, and estimates for any and all markets should not be construed as recommendations to buy, sell, or hold any security--including mutual funds, futures contracts, and exchange traded funds, or any similar instruments.

The text, images, and other materials contained or displayed on any Yardeni Research, Inc. product, service, report, email or website are proprietary to Yardeni Research, Inc. a n d constitute valuable intellectual property. No material from any part of <a href="https://www.yardeni.com">www.yardeni.com</a>, blog.yardeni.com, and YRI's Apps may be downloaded, transmitted, broadcast, transferred, assigned, reproduced or in any other way used or otherwise disseminated in any form to any person or entity, without the explicit written consent of Yardeni Research, Inc. All unauthorized reproduction or other use of material from Yardeni Research, Inc. shall be deemed willful infringement(s) of this copyright and other proprietary and intellectual property rights, including but not limited to, rights of privacy. Yardeni Research, Inc. expressly reserves all rights in connection with its intellectual property, including without limitation the right to block the transfer of its products and services and/or to track usage thereof, through electronic tracking technology, and all other lawful means, now known or hereafter devised. Yardeni Research, Inc. reserves the right, without further notice, to pursue to the fullest extent allowed by the law any and all criminal and civil remedies for the violation of its rights.

The recipient should check any email and any attachments for the presence of viruses. Yardeni Research, Inc. accepts no liability for any damage caused by any virus transmitted by this company's emails, website, blog and Apps. Additional information available on request.